⊤îe**⁄** XAS 1800 JD8 T4F

Portable compressor



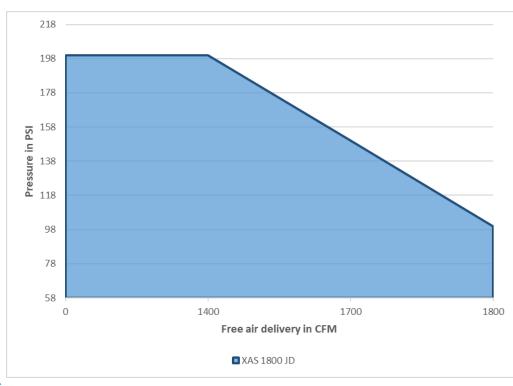
Standard Scope of Supply

The Atlas Copco **XAS 1800 JD8 T4F** is a single-stage, oil-injected, rotary screw type air compressor, powered by a liquid-cooled, sixcylinder turbocharged diesel engine.

The unit consists of two parallel low pressure air ends, diesel engine with exhaust treatment, cooling circuit, air/oil separation and control systems - all enclosed within a sound dampened steel enclosure.

A range of factory and locally installed options are available.

Special attention has been given to the overall product quality, user friendliness, ease of serviceability, and economical operation to ensure best in class cost of ownership.



Pressure and Flow

Available Models

XAS 1800 JD8 T4F

single stage - 100 psi to 200 psi - John Deere engine



Features	Benefits
John Deere T4F engine	 Meets all current T4F emission regulations. Integrated exhaust aftertreatment makes T4F integration easy 1 Year standard warranty from factory on John Deere Engine (must be registered with John Deere to qualify) Improved altitude performance with turbo-charged engine
Atlas Copco Controller XC4004	 Allows operator to have more control on the operation. More intuitive in nature , easy to use & navigate The new controller gives much faster response to the change in parameters Optional "Mirror Panel" available to remotely monitor your compressors.
Low Fuel Shutdown	 Reduces downtime on site when operator runs out of fuel as there is no longer a need to "re-prime" the fuel system
• Heavy Duty Tandem Axle Trailer w/ 17.5" tires	Well balanced for safer towing or moving around siteHigh ground clearance for rough site and road conditions
 FuelXpert[™] 	 Reduces fuel consumption to up to -10% at 75% load Lowers operational costs, increases project profitability
Optional Features	Benefits

- Aftercooler, water separator & fine filters •
- Cold Weather Package •

Benefits

- Provides cool, dry air •
- Features required for reliable cold weather operation. • Including; synthetic compressor oil and coolant heater.



Technical Data

Compressor	XAS 1800 JD8 T4F			
Normal effective working pressure (pre-set 200 psig and 150 psig)	Psi	100	150	200
Actual free air delivery ¹ (FAD) at pre-set pressure setting	Cfm	1800	1600	1400
Maximum effective receiver pressure (compressor unloaded)	Psi		261	
Minimum working pressure	Psi		58	
Max. sound pressure level @ 23' (7m) at normal working speed & pressure ²	dB(a)		76	
Compression Stages			1	
Air Receiver Capacity	US Gal (L)		37,8 (143)	
Compressor oil capacity	US Gal (L)		30 (113.6)	
Approximate air outlet temperature (without / with aftercooler)	°F (°C)		180 (82) / 100 (38	3)
Air Compressor outlets		2 x 2" NPT	(1 x normal air, 1 x a	after-cooled air)
Max. ambient temperature (at sea level) ³	°F (°C)	120 (49)		
Maximum altitude	Ft (m)	10000 (3048)		
Minimum starting temperature (without cold weather options)	°F (°C)	14 (-10)		
Minimum starting temperature (with cold weather options)	°F (°C)		-4 (-20)	

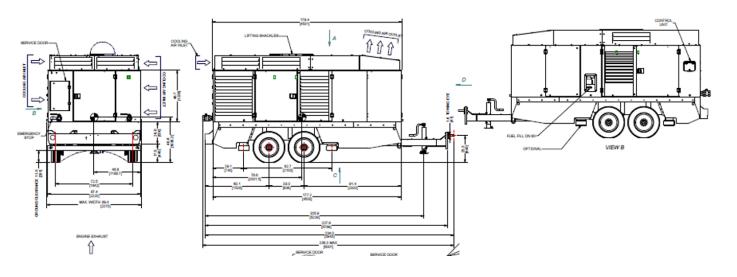
Engine	John Deere		6135HFC09	
Emissions Regulation	US EPA Tier		T4F	
US EPA Engine Family			JJDXL13.5310)
Output at rated speed (2100 rpm)	HP		525	
Number of cylinders			6	
Aspiration		Turbocharged		
Displacement	cu in (L)	824 (13.5)		
Engine speed (Unloaded)	Rpm	1300		
Engine speed (Maximum loaded)	Rpm	2100	1950	1670
Engine oil capacity	US Gal (L)		14.2 (53.7)	
Engine oil required		Low Ash Oil per API CJ-4, ACEA C9		
Engine coolant capacity	US Gal (L)		25 (94.6)	
Fuel tank capacity	US Gal (L)		240 (908)	
Fuel consumption at 0% loaded idle	Gal/Hr (L/Hr)	9.3 (35.2)	10.2 (38.5)	14.4 (54.5)
Fuel consumption at 25% load	Gal/Hr (L/Hr)	10.2 (38.6)	11.9 (45.0)	13.6 (51.5)
Fuel consumption at 50% load	Gal/Hr (L/Hr)	12.7 (48.1)	13.6 (51.5)	16.1 (60.9)
Fuel consumption at 75% load	Gal/Hr (L/Hr)	15.2 (57.5)	17.8 (67.4)	16.1 (60.9)
Fuel consumption at 100% load	Gal/Hr (L/Hr)	22.0 (83.3)	22.9 (86.7)	21.2 (80.3)
DEF tank capacity	US Gal (L)		12.5 (47.3)	
DEF consumption at 100% load (100 psig operation)	Gal/Hr (L/Hr)		0.37 (1.4)	
Battery Capacity (Cold Cranking Amps ⁴)	А		2 each 1100	

1 According to ISO 1217 ed.3 1996 annex D

Measured in accordance with ISO 2151 under free field conditions @ 7m distance
 Consult Atlas Copco for proper de-rating instructions for operation beyond ambient limitations
 According to DIN 72311



Tandem Axle Trailer Mounted



Weight (Wet - Ready-to-operate)

			XAS 1800 JD8 T4F
Trailer mounted		lb (Kg)	19025 (8621)
Dimensions			
			XAS 1800 JD8 T4F
Trailer mounted	Inches (mm)	L x W x H	235 x 88 x 101 (5969 x 2235 x 2565)
I railer mounted	Inches (mm)	L×W×H	235 x 88 x 101 (5969 x 2235 x 2565)

Principle Data

Compressor Element

The quality of a compressor can be measured through the reliability, efficiency and durability of the compressor elements used. Through decades of expertise in the design of compressor elements, Atlas Copco remains a world leader in designing the most efficient and reliable compressors on the market. With air-end efficiency, maintenance intervals are extended and fuel consumption is reduced.

The XAS 1800 JD8 T4F compressor utilizes two in tandem Atlas Copco's C-series low pressure elements, driven from the diesel engine through a gear box with a fibre disc coupler.

The compressor system comes with Atlas Copco PAR Oil S synthetic compressor oil. The oil cooler comes equipped with a standard thermostatic by-pass valve for superior cold weather lubrication.

Air/Oil Separator

Air and oil separation is achieved through a centrifugal oil separator combined with a filter element. Separators are available in ASME/CRN approved versions and are stamped accordingly.

Designed for a higher maximum working pressure, the separator is equipped with a sealed high pressure safety relief valve, minimum pressure valve, automatic blow-down valve, and pressure regulator.

Air/Oil Separator Tank:

Volume	37.8 US Gal / 143 L
Certifications	ASME / CRN
MAWP	261 psig



Cooling System

The cooling system consists of integrated side-by-side aluminum oil cooler with axial fan to ensure optimum cooling. The cooling system is suitably designed for continuous operation in ambient conditions up to 122°F, with canopy door closed for the XAS 1800 JD8 TF4.

Compressor Regulating System

The compressor regulating system consists of an air filter, air receiver/oil separator, compressor elements, unloader assembly with unloader valve, blow down valve and loading valve.

Economic power consumption is assured by the fully automatic 100% step-less speed regulator that adapts engine speed to air demand.

Discharge Outlets

Compressed air is available from 2 x 2" NPT outlet valves, one (1) untreated air & one (1) aftercooled/filtered air

Engine

John Deere 6135HF-C09 Final Tier 4

John Deere 6135HF T4F turbo charged six-cylinder, liquid-cooled diesel engine provides ample power to operate the compressor continuously at full-load.

Meets all US EPA and Environment Canada exhaust legislations with Final Tier 4 compliance.

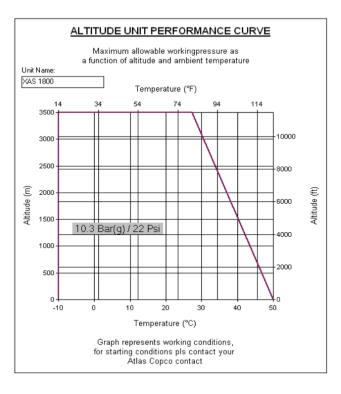
The US EPA engine family is "JJDXL13.5310" and rated at 525hp at 2100 rpm, in accordance to SAE Standard for the XAS 1800 JD8 T4F.

Engine starting capacity at 14°F (-10°C) without the addition of cold start options. Cold start options are available up to -4°F (-20°C).

The 236 Gal (893 L) fuel tank enables operation for over 8 hours at full load and comes standard with a low fuel shutdown at 5%.

ALTITUDE UNIT PERFORMANCE CURVE

Max. allowable working pressure as a function altitude and ambient temperature.



Emissions Treatment

John Deere 6135HF T4F engine after treatment consists of a Diesel Oxidization Catalyst (DOC), Diesel Particulate Filter (DPF) and Selective Catalytic Reduction (SCR). The SCR utilizes the temperature of the exhaust to passively regenerate during normal use.

Electrical System

The XAS 1800 JD8 T4F is equipped with a 24 Volt negative ground electrical starting system.

Instrumentation

The instrument control panel is located on the back, of the compressor canopy with easy access.

Standard instrument package includes a diagnostic ECU controller with large 7" screen. The intuitive Atlas Copco XC4004 controller is easy to operate with all functions conveniently at your fingertips. The controller also manages the engine ECU operating system, and a number of safety warnings and shut downs on various parameters (listed below).

Xc4004 Controller Functionality:

- Main Screen 1
 - Vessel Pressure
 - Fuel & DEF Level
 - **Running Hours** -
 - RPM
- Main Screen 2
 - Vessel Pressure
 - Fuel & DEF Level -
 - **Running Hours**
 - RPM _
 - Element Temp _
 - **Regulating Pressure** Battery Voltage
- Measurements
 - **Fuel Consumption**
 - **Engine Coolant Temperature**
 - **Compressor Element Temperature**
 - Vessel Pressure
 - Air Discharge Pressure _ Inlet Pressure
 - Ambient Temperature
 - Aftercooler Air Temperature
 - E-Stop count
 - Oil Stop Valve Pressure
 - Engine Load
 - **Engine Oil Pressure**
 - Engine Boost Pressure
 - _ DPF Soot Load
 - **Fuel Temperature**
 - Battery Voltage _
 - Regulatory Pressure
 - Loaded/Unloaded Hours _
 - Successful/Unsuccessful Starts
 - Service Timers (2 resettable)

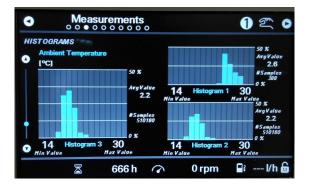
- **General Settings**
 - **Engine Diagnostics**
 - Auto Start/Load/Stop
 - 30 Languages -
 - Units of Measure
 - Auto diagnostic function for the engine

Alarms

- Structured alarms can be added to alert in advance to take proactive action
- Active Alarms
- Event Log History
- Alarm Log History



Histogram: The new Xc4004 gives enables Performance monitoring system by creating onboard histograms of major parameters like FAD, Engine Load, Highest element temperature, Vessel Pressure, Engine RPM, Fuel Rate etc...





Bodywork

The compressor comes standard with metal canopy that has a 2 layer protective coating (Primer base and Powder Coated top layer) providing excellent corrosion protection. The canopy is sound attenuated to meet the most current legal noise requirements. Large service doors offer easy service access to all components from all sides of the machine.

Undercarriage & Frame

The XAS 1800 JD8 T4F compressor is available with two undercarriage alternatives, providing utmost flexibility in installation or towing requirements.

- Tandem dual axle trailer setup with:
 - DOT approved light package
 - Adjustable height pintle hitch (3" lunette)
 - Two (2) each 10,000 lbs torsional axles
 - 17.5" Rims w/ 215/75R 17.5 Tires
 - Electric trailer brakes as standard (with 7 pin flat blade connector), Electrical brakes optional
 - 10,000 lbs (lift), 12,000 lbs (static) rated jack leg stand, with pad stand

Factory Options Available

- Aftercoolor and Water Separator with fine filters
- Cold Weather Package 0W40 engine oil
- LoJack anti-theft device
- Special color canopy

Manufacturing & Environmental Standards

The **XAS 1800 JD8 T4F** is manufactured following stringent ISO 9001 regulations, and a fully implemented Environmental Management System fulfilling ISO 14001 requirements.

Attention has been given to ensure minimum negative impact to the environment.

The XAS 1800 JD8 T4F meets all current EPA and Environment Canada exhaust and noise emission directives.

Supplied Documentation

The unit is delivered with documentation regarding:

- Hard copies of the Atlas Copco Operators Safety and Instruction Manual, John Deere Engine Manual and Parts book, as well as electronic copies, available upon request.
- Warranty Registration card for John Deere Engine and Atlas Copco Compressor (Units must be registered upon receipt).
- Test certificate for air delivery pressure and capacity, acc. ISO 1217 (Upon request only).
- Certificate for air/oil separator vessel and safety valve approval, ASME (Upon request only).

Warranty Coverage

John Deere Engine: John Deere Diesel engines are warranted to be free from defects with regard to materials and workmanship for the period of twelve (12) months from the date of initial startup, prior to the accumulation of 2000 running hours. All John Deere powered air compressors are subject to a 5 year (5,000hr) limited extended warranty. The extended warranty must be registered with John Deere by the original purchaser, at time of purchase, in order to qualify. Please see John Deere's air compressor extended warranty terms, conditions and further details.

Atlas Copco Compressor: Warrantied to be free from defects with regard to material and workmanship for the period of eighteen (18) months from date of shipment from the factory, or twelve (12) months from date of initial start-up, whichever occurs first, without limitation of running hours.

Air compressor element assemblies used in Atlas Copco portable air compressors, is warranted to be free from defects with regard to materials and workmanship for the period of thirty (30) months from date of shipment from the factory, or twenty four (24) months from date of initial start up, whichever occurs first, without limitation of running hours. Atlas Copco service kits including parts and oils (PAR Oil's) must be used to maintain warranty. Failure to register warranty upon initial start-up may cause warranty claim delays or rejection of claims.



XAS 1800 JD8 T4F – Product Reference

	EXTENDED WARRANTY PERIOD*: 24 months from date of end
	of initial standard warranty term. For the compressor's air system
PRODUCT: Portable Compressors	**, the warranty period is an additional 96 months from the end of
	the 24 month extended warranty term. For the engine, see
	Footnote 1 below.

* Requirements for Extended Warranty;

Service maintenance must be completed according to published intervals while utilizing genuine Atlas Copco/Chicago
Pneumatic/American Pneumatic Tool parts and lubricants. Record of such maintenance must be entered onto Machines Online for the
specific serial number and include all required information including date service performed, service interval performed, and part
numbers used.

• Oil sample (engine or compressor) to be taken at any time of failure and available upon request Oil sample kit part number 9753300442 available for purchase

- Unit must be available for onsite inspection by a representative of Power Technique North America if required
- Unit must be available for transport to a Power Technique North America service center location if required
- · Failed components must be retained and available for return and inspection if required

** Air end system component exclusions: Electrical components (i.e. Sensors, wiring), Perishable items (i.e. Rubber, plastics), Wear and air regulation items (i.e. Check valves, couplings)

Note: End users are authorized to complete the required preventative maintenance utilizing genuine parts and lubricants purchased from an authorized dealer. Service maintenance recorded into Machines Online are to be completed by the authorized dealer where products purchased or another authorized dealer after providing proof of purchase for genuine parts and fluids utilized.

Note: Equipment/machinery/components/Accessories/parts/items sold by SELLER but not manufactured by SELLER or an affiliate (including but not limited to a Product's engine, alternator, tires, battery, carrier, electrical equipment, and hydraulic transmission, if applicable) are not warranted by SELLER and shall carry whatever warranty (if any) which the manufacturer has conveyed to SELLER to the extent it can be passed on to the purchaser.

